







Citizen Review Committee











- Welcome
- Open the Meeting
- Approve Agenda
- SPLOST Overview/History
- 2005 and 2009 SPLOST Programs Overview
- Audit Results Year Ended December 31, 2011
- Close the Meeting
- Tour of Loganville SPLOST Projects



SPLOST Overview

Presented by Rhonda Etheridge Gwinnett County – Department of Financial Services






State Law - SPLOST



O.C.G.A. §48-8-110 to §48-8-124

- Capital outlay project
- Intergovernmental agreement
- Formula for allocation of proceeds between County and Cities
- Referendum language
- State Department of Revenue's fee
- Use of proceeds
- Reporting
- Enforcement



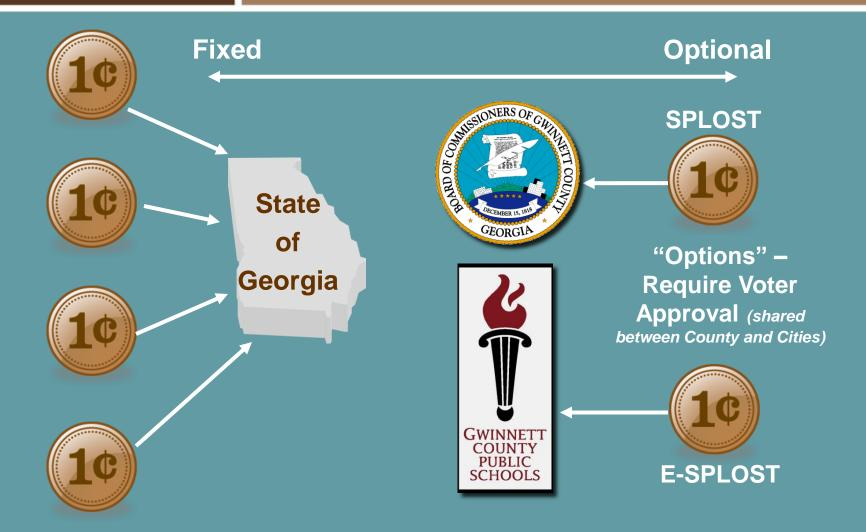
Intergovernmental Agreements

- August 17, 2004 Four-year 2005
 SPLOST Program
- August 19, 2008 Five-year 2009 SPLOST Program
- Both agreements include:
 - Joint Annual Audit
 - Joint Technical Committee
 - Citizen Review Committee

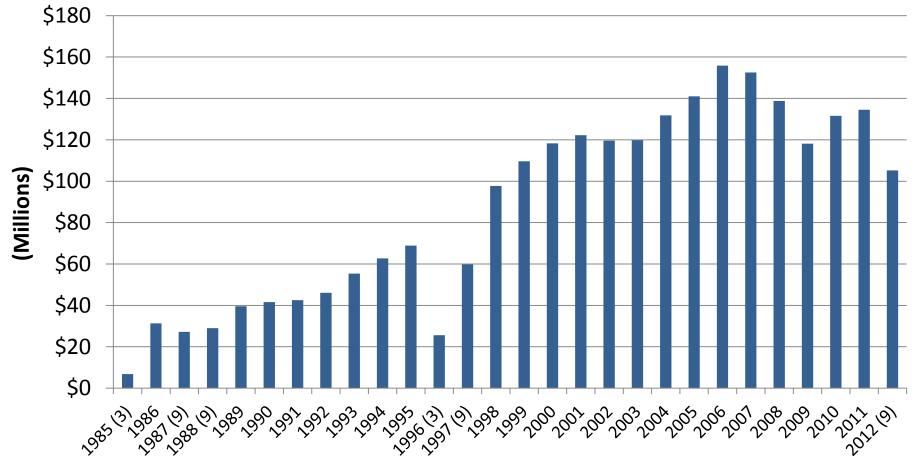




6¢ Sales Tax in Gwinnett County



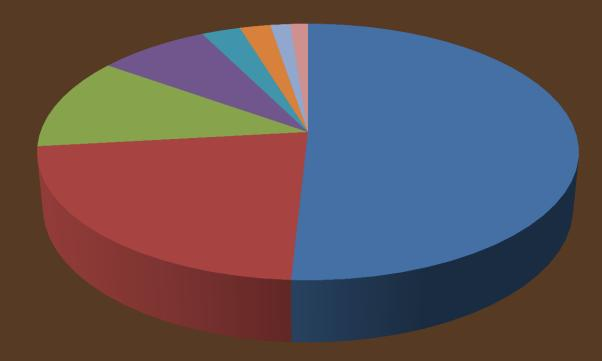
All SPLOST Programs - \$2.4 Billion



Numbers in () indicate number of months collected

All SPLOST Programs - \$2.4 Billion

Allocation



- Roads, Streets and Bridges
- Recreational Facilities
- Public Safety Facilities and Equipment
 City Projects
- Gwinnett Justice and Administration Center
- Courthouse Facilities
- Libraries
- Civic Center

Gwinnett's SPLOST Programs



1985 – \$65.7 million (\$2.7 million/month)

- Gwinnett Justice and Administration Center

1988 - \$162.7 million (\$3.4 million/month)

- Public Safety (Pre-Trial Detention Center)
- Parks and Recreation (Historic Courthouse Renovation)
- Gwinnett Civic Center
- Transportation



SPLOST Gwinnett's SPLOST Programs





1992 - \$249.1 million (\$5.2 million/month)

- Transportation

1996 – SPLOST vote failed (49.5% in favor)

1997 - \$414.8 million (\$8.6 million/month)

- Transportation
- Parks and Recreation
- Public Safety

Gwinnett's SPLOST Programs



2001 – \$496.1 million (\$10.3 million/month)
 Transportation Libraries
 Parks and Recreation Cities Share
 Public Safety


2005 – \$581.5 million (\$12.1 million/month)
Transportation •Libraries
Parks and Recreation •Cities Share
Public Safety



Gwinnett's SPLOST Programs

2009 – \$688 million estimated (\$11.0 million/month as of September 2012)

- Transportation
- Parks and Recreation
- Public Safety
- Libraries
- Courthouse Facilities
- Cities Share

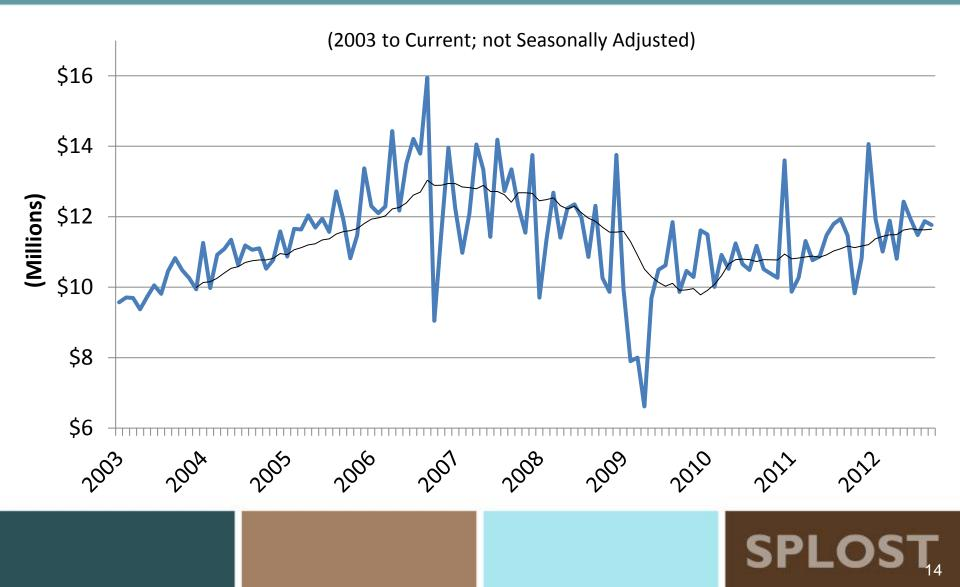


Overview of 2005 and 2009 SPLOST Programs

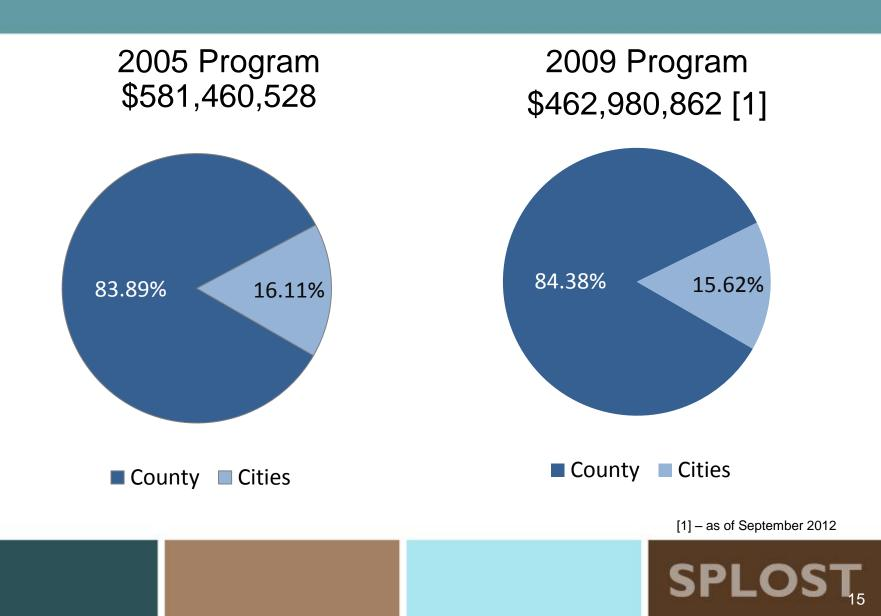




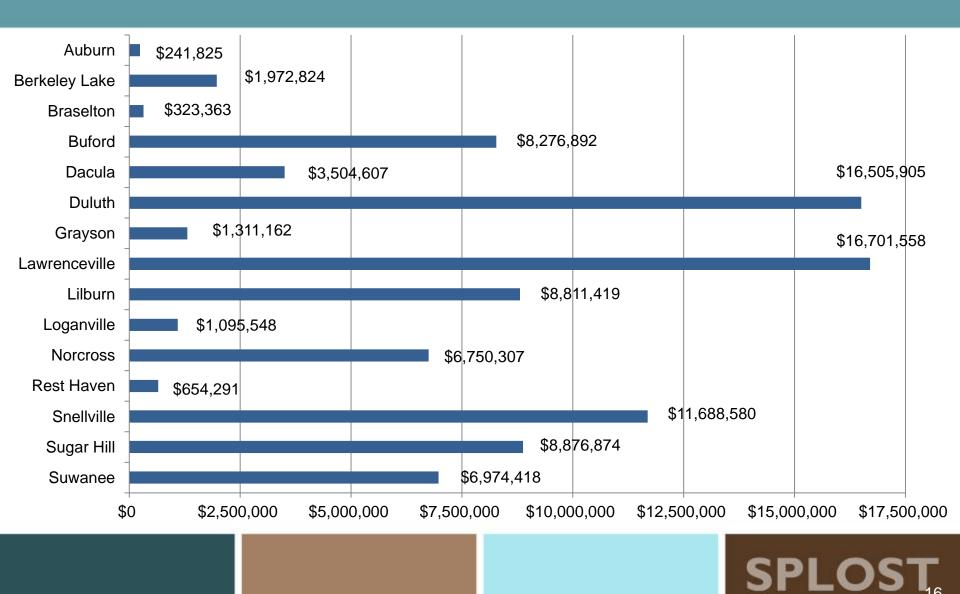
Gwinnett SPLOST Collections



Funds Distribution

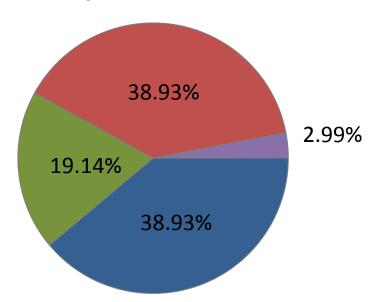


2005 SPLOST Distribution by City



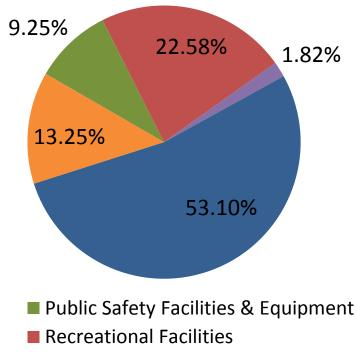
County's Allocation

2005 Program - \$487,770,956



- Public Safety Facilities & Equipment
- Recreational Facilities
- Libraries
- Roads, Streets & Bridges

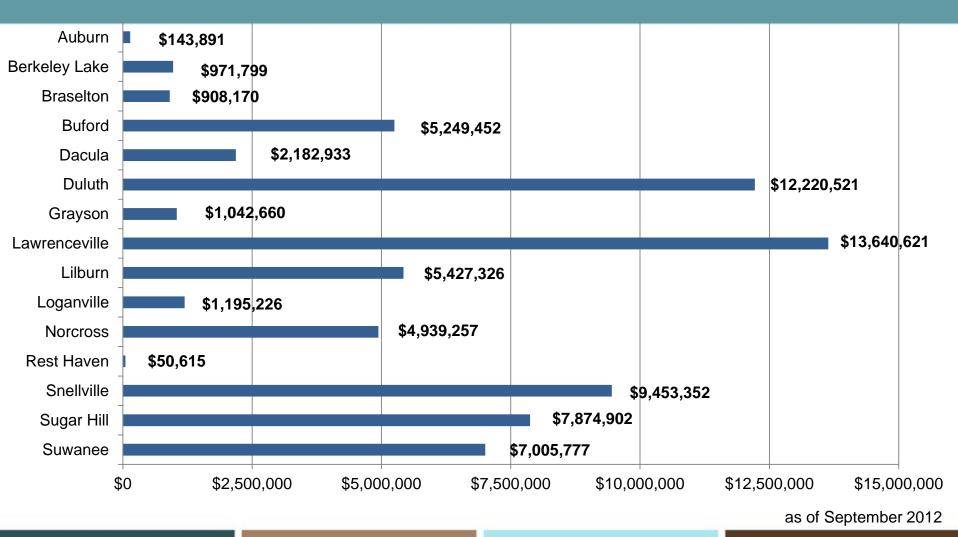
2009 Program - \$390,674,363 [1]



- Libraries
- Roads, Streets & Bridges
- Courthouse Facilities

```
[1] – as of September 2012
```

2009 SPLOST Distribution by City



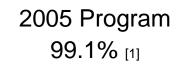


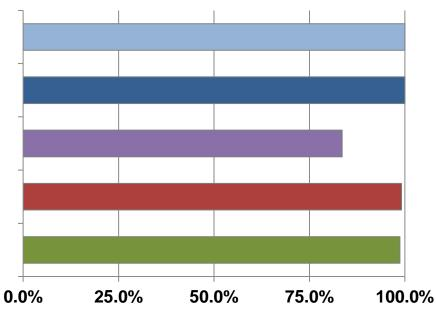
County SPLOST Projects Update

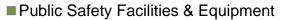




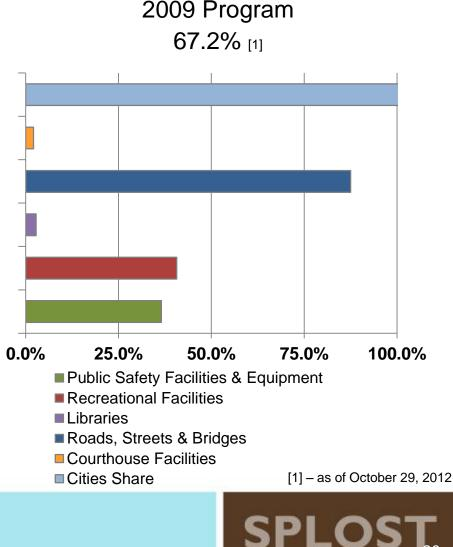
County's Expenses and Obligations







- Recreational Facilities
- Libraries
- Roads, Streets & Bridges
- Cities Share



Recreational Facilities





Recreational Facilities

Bryson Park





SPLOST



5075 Lawrenceville <u>H</u>wy, Lilburn

Recreational Facilities

Rabbit Hill Park Expansion



400 Rabbit Hill Road, Dacula



Recreational Facilities

Harbins Community Park





2550 Indian Shoals Road, Dacula



Recreational Facilities

Lu

Lucky Shoals Park



Jones Bridge Park

Pinckneyville Soccer Park



Playground Replacement at various County Parks

Roads, Streets & Bridges





Sugarloaf Parkway at Hwy 316



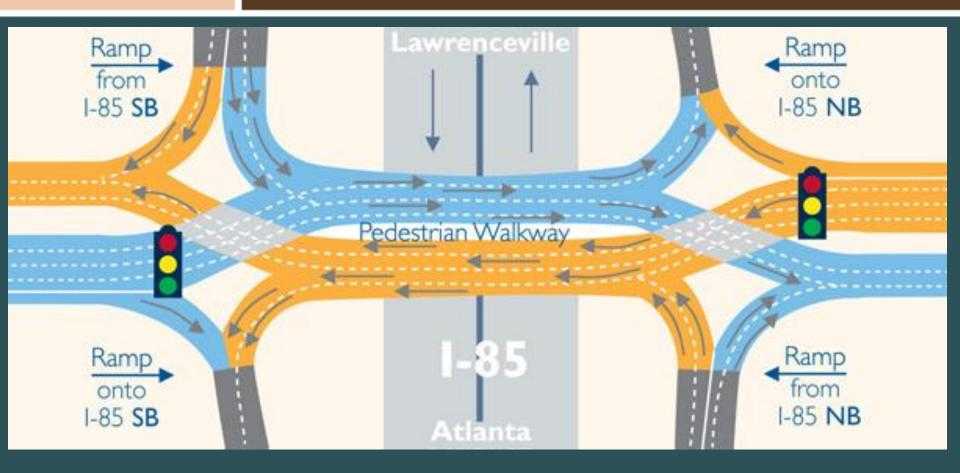
Roads, Streets & Bridges



www.gwinnettDDI.com

LO

Roads, Streets & Bridges



Diverging Diamond Interchange

Roads, Streets & Bridges



Anticipated Completion at the end of 2013



Gwinnett Place Diverging Diamond Interchange





















SPLOST Technical Committee Member



- City of Buford
- City of Auburn
- Town of Braselton
- City of Rest Haven





Buford

- The City of Buford has spent 100% of their 2005 SPLOST Program allocation.
- The City has spent 30.5% of the funds received for the 2009 SPLOST Program.





Buford

East Main Street -Streetscape

Before





After





Before

East Main Street -Streetscape



After



Buford



Construction – August 2011

Buford Town Park and Community Center







Buford Town Park and Community Center

September 2012



Auburn

The City of Auburn has spent 100% of their 2005 SPLOST Program and a portion of their 2009 SPLOST Program funds toward:

- Road Repairs
- Road Repair Equipment
- Storm Water Drainage and Guardrail
 Improvements











- For the 2005 SPLOST Program, the Town of Braselton allocated their funds as follows:
 - 100% Road, Streets and Bridges

- For the 2009 SPLOST Program, the Town allocated their funds as follows:
 - 60.0% Road, Streets and Bridges
 - 40.0% Water & Sewer Capital Improvements

Rest Haven



For both the 2005 SPLOST Program and the 2009 SPLOST Program, the City of Rest Haven allocated 100% of their funds to Roads, Streets and Bridges.





Lilburn



SPLOST

Doug Stack – Lilburn Planning and Economic Development Director presenting for:

- City of Lilburn

Lilburn





Branch Library and City Hall



Lilburn





City Hall



Lilburn



Main Street

SPLOST Technical Committee Member



Bob Hail – Sugar Hill City Manager presenting for:

- City of Sugar Hill
- City of Dacula







- The City of Sugar Hill has spent 98.7% of their 2005 SPLOST Program allocation.
- The City has spent 72.0% of the funds received for the 2009 SPLOST Program.





Sugar Hill



City Hall Complex









New City Hall






Sugar Hill

Amenity Pool and Amphitheater







Rotary at West Broad Street





- For the 2005 SPLOST Program, the City of Dacula allocated their funds as follows:
 - 91.0% Roads, Streets and Bridges
 - 9.0% Recreational Facilities
- For the 2009 SPLOST Program, the funds are allocated as follows:
 - 54.7% Roads, Streets and Bridges
 - 1.2% Public Safety Facilities and Equipment
 - 4.1% Recreational Facilities
 - 34.9% Administrative Facilities
 - 5.1% Water & Sewer Capital Improvements

SPLOST Technical Committee Member



Marty Allen - Suwanee City Manager presenting for:

- City of Suwanee







- The City of Suwanee has spent 94.0% of their 2005 SPLOST Program allocation.
- The City has spent 37.4% of the funds received for the 2009 SPLOST Program.










Police Headquarters









Police Headquarters





SPLOST Technical Committee Member



- City of Snellville







Snellville

T.W. Briscoe Park Improvements – Toddler Play Area









Drainage Improvements









Snellville



Various Improvements Underway



Duluth



Teresa Lynn – City Clerk of Duluth presenting for:

- City of Duluth





McClure Bridge Road and the Irvindale Roundabout









Rogers Bridge Dog Park





SPLOST Technical Committee Member

Randy Meacham – Managing Director for the Gwinnett Municipal Association presenting for:



SPLOST

- City of Berkeley Lake

- City of Grayson
- City of Lawrenceville
- City of Norcross

Berkeley Lake

- For the 2005 SPLOST Program, the City of Berkeley Lake allocated their funds as follows:
 - 39.7% Roads, Streets and Bridges
 - 24.1% Recreational Facilities
 - 36.2% Administrative Facilities
- For the 2009 SPLOST Program, the funds are allocated as follows:
 - 60.0% Roads, Streets and Bridges
 - 40.0% Administrative Facilities









Grayson

City/DDA/ Entrepreneur Incubator Project





Lawrenceville



- The City of Lawrenceville has spent 96.6% of their 2005 SPLOST Program allocation.
- The City has spent 95.9% of the funds received for the 2009 SPLOST Program.



Lawrenceville

Lawrenceville Lawn - Groundbreaking









Various Transportation Projects

Skin Alley

Jones Street







City Hall Parking Lot

After









New Public Works Building



Meeting Host - City of Loganville



Bill Jones – Loganville City Manager presenting for:

- City of Loganville









City Water Tank







Fire Station







Joint SPLOST Audit Results Year Ended December 31, 2011

Presented by Joel Black, Manager Mauldin & Jenkins Certified Public Accountants and Consultants, LLC



